

# Epidemiology of COVID-19 Outbreaks/Clusters in Ireland – Weekly Report. Week 2, 2023

Weekly COVID-19 Outbreak Report for week ending 14/01/2023 Prepared by HPSC on 18/01/2023 Please note: Data are provisional and confidential

This report includes data extracted from the Computerised Infectious Disease Reporting (CIDR) on 18/01/2023 up to midnight 14/01/2023.

#### Reference dates:

Waves	Dates
Wave 1 (Week 10 – 31 2020)	01/03/2020 - 01/08/2020
Wave 2 (Week 32 – 47 2020)	02/08/2020 - 21/11/2020
Wave 3 (Week 48 2020 - Week 25 2021)	22/11/2020 - 26/06/2021
Wave 4 (Week 26 – 50 2021)	27/06/2021 - 18/12/2021
Wave 5 (Week 51 2021 onwards)	19/12/2021 onwards

The HPSC Epidemiology of COVID-19 Data Hub provides data on non-private household outbreaks. The Data Hub is updated weekly on Wednesdays.

Regional Departments of Public Health are currently prioritising the investigation and reporting of outbreaks in settings that benefit most from public health and clinical intervention. These settings include acute hospitals, nursing homes, community hospital/long-stay units, residential institutions, other healthcare settings and vulnerable populations. For this reason, outbreaks in other settings may be underestimated. This report focuses on these key settings/groups.

In addition, due to the surge in case numbers in early 2022 and changes in testing policy, all outbreak cases may not be linked to their outbreak on CIDR. Due to these changes, an interim measure has been applied whereby the higher number between aggregate and outbreak linked confirmed case numbers is used in outbreak settings (report pages 9-19).

Due to the cyber-attack on the HSE IT systems on 14/05/2021, CIDR was unavailable for the reporting of COVID-19 outbreaks from 14/05/2021 to the 28/06/2021. As a result, there has been a delay in reporting for many outbreaks on CIDR. To account for this, outbreak week for all outbreaks created between May 14<sup>th</sup> and October 9<sup>th</sup> 2021 is based on the following algorithm: earliest of 1. outbreak recognition date; 2. first reported date; 3. outbreak created date. Outbreak week is based on outbreak created date for all outbreaks created on or before May 13<sup>th</sup> 2021, and on or after October 10<sup>th</sup> 2021.



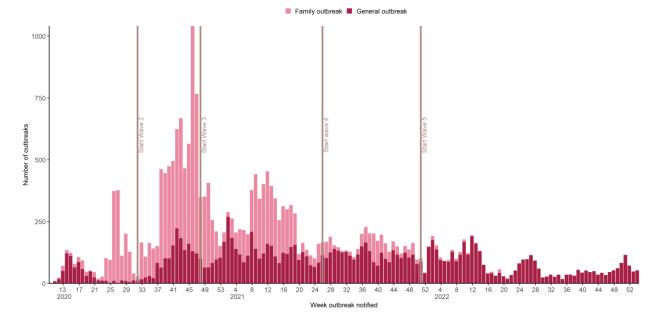


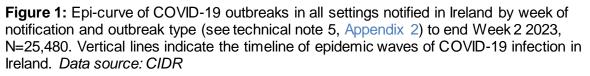
Please note COVID-19 outbreaks and cases are continuously validated/updated on CIDR.

The COVID-19 outbreak definition is available in Appendix 2 of this report and on the HPSC website.

Sincere thanks are extended to all those who are participating in the collection of data and reporting of data used in these reports. This includes the HSE COVID-19 Contact Management Programme (CMP), staff in ICU units, notifying clinicians, laboratory staff, public health doctors, nurses, surveillance scientists, microbiologists and administrative staff.











## **Key points**

**25,480** COVID-19 outbreaks have been reported in Ireland since Week 10, 2020 (Figure 1, Appendix 1).

#### Summary Wave 5 (Week 51 2021 to Week 2 2023)

**4,175** COVID-19 outbreaks have been reported from Week 51 2021 onwards and key outbreak locations are as follows:

- 876 (21.0%) were reported in hospitals
- 1271 (30.4%) were reported in nursing homes
- 210 (5.0%) were reported in community hospital/long-stay units
- 1181 (28.3%) were reported in residential institutions
- 245 (5.9%) were reported in 'other' healthcare services
- 392 (9.4%) were reported in a range of other settings

**3,975** outbreaks have been closed and **200** are open (See Appendix 1, Table A for breakdown of outbreaks by location and outbreak status. Note that it is common practice not to close private house outbreaks on CIDR due to the large volume of outbreaks in this category).

There have been 5 **COVID-19 and influenza** mixed outbreaks reported since the beginning of the 2022/2023 influenza season; 1 outbreak in week 48 2022 in a nursing home, 3 outbreaks in week 51 2022 in 2 nursing homes and 1 hospital and 1 outbreak in week 52 2022 in a community hospital/long-stay unit.

#### Summary Week 2 2023

In Week 2 2023, there were 53 COVID-19 outbreaks notified.

The overall number of outbreaks notified in Week 2 2023 increased by 5 compared to Week 1 2023. There were:

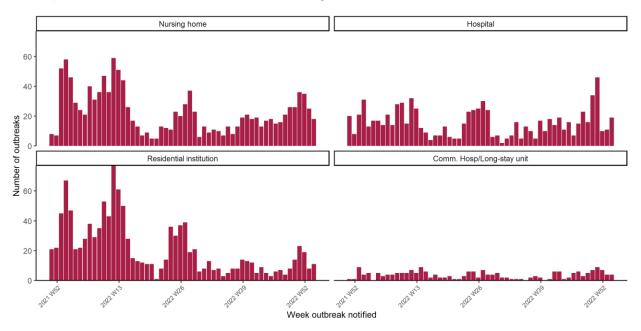
- 19 outbreaks associated with acute hospitals notified
- 18 outbreaks associated with nursing homes notified
- 4 outbreaks associated with community hospital/long-stay units notified
- 11 outbreaks associated with residential institutions notified
- 1 outbreak associated with other healthcare services notified





# COVID-19 Outbreaks/Clusters in Residential Facilities and Hospital settings in Ireland

A summary of COVID-19 outbreaks linked to nursing homes, acute hospitals, community hospital/long-stay units, and other residential institutions is shown in Figure 2 and in the subsequent "Focus" sections, Tables 3-5 and Figures 3-5.



**Figure 2:** Epi-curve of COVID-19 outbreaks in: Acute Hospitals, Nursing Homes, Community Hospitals/Long-stay units and Residential institutions notified in Ireland by week of notification, Wave 5. *Data source: CIDR* 



**Table 1:** Number of COVID-19 outbreaks notified in Ireland by outbreak location and by week of notification Wave 5, and difference in number of outbreaks notified in Week 2 2022 compared to the previous week, N=4,175. *Data source: CIDR* 

Outbreak location	Total Week 51 2021 - Week -6 2023	2022 W47	2022 W48	2022 W49	2022 W50	2022 W51	2022 W52	2023 W01	2023 W02	Difference in number of outbreaks notified since last week	Total wave 5: Week 51 2021 - Week 2 2023
Residential institution	1,087	7	4	8	14	23	19	8	11	3	1,181
Hospital	702	15	23	16	34	46	10	11	19	8	876
Other healthcare service	233	1	2	5	1	1	1	0	1	1	245
Nursing home	1,068	16	21	26	26	36	35	25	18	-7	1,271
Comm. Hosp/Long-stay unit	165	6	3	5	7	9	7	4	4	0	210
Other location	389	1	0	1	1	0	0	0	0	0	392
Total	3,644	46	53	61	83	115	72	48	53	5	4,175



**Table 2A**: Number of COVID-19 outbreaks by outbreak location and HSE-Area notified in Ireland, Wave 5. N=4,175. *Data source: CIDR* 

Outbreak location	HSE E	HSE M	HSE MW	HSE NE	HSE NW	HSE SE	HSE S	HSE W	Total
Nursing home	417	89	122	125	55	154	157	152	1,271
Hospital	386	9	76	103	94	66	47	95	876
Residential institution	305	67	95	187	115	181	155	76	1,181
Other healthcare service	33	3	29	41	18	25	63	33	245
Comm. Hosp/Long-stay unit	23	0	31	5	46	34	55	16	210
Other location	44	6	67	42	20	11	107	95	392
Total	1,208	174	420	503	348	471	584	467	4,175

**Table 2B:** Number of COVID-19 outbreaks by outbreak location and HSE-Area notified in Ireland during Week 2 2022, N=53. *Data source: CIDR* 

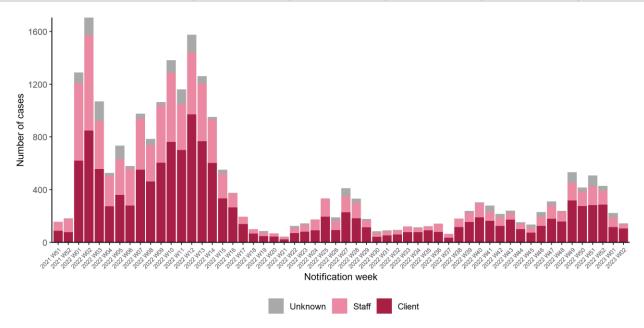
Outbreak location	HSE E	HSE M	HSE MW	HSE NE	HSE NW	HSE SE	HSE S	HSE W	Total
Hospital	8	0	0	1	1	7	0	2	19
Nursing home	3	2	1	0	2	4	2	4	18
Comm. Hosp/Long-stay unit	0	0	0	0	0	2	2	0	4
Residential institution	3	0	0	1	5	1	0	1	11
Other healthcare service	0	0	0	0	1	0	0	0	1
Other location	0	0	0	0	0	0	0	0	0
Total	14	2	1	2	9	14	4	7	53



#### Focus on COVID-19 Outbreaks in Nursing Homes and Community Hospitals

**Table 3:** Number of COVID-19 outbreaks and laboratory confirmed cases<sup>1</sup>. in nursing homes and community hospital/long-stay units in Ireland, Wave 5. *Data source: CIDR* 

Outbreak location	Total number of outbreaks week 2	Range in number of confirmed cases# week 2	Total number of outbreaks since start wave 5	Total number of open outbreaks	Range in number of confirmed cases# in open outbreaks
Nursing home	18	0 - 18	1,271	75	0 - 58
Comm. Hosp/Long-stay unit	4	0 - 7	210	14	0 - 20
Total	22	0 - 18	1,481	89	0 - 58



**Figure 3:** Epi-curve of confirmed COVID-19 cases linked to outbreaks in nursing homes and community hospital/long-stay units by staff/client status and date of notification, Wave 5. *Data source: CIDR* 

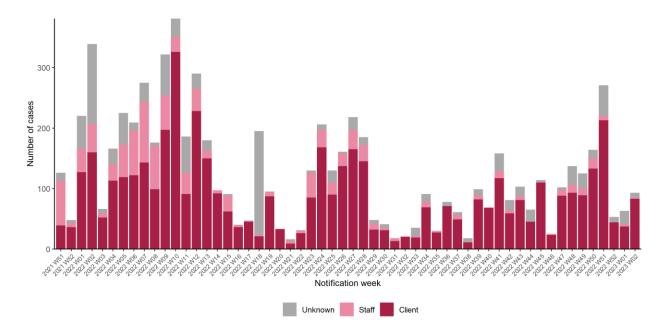
<sup>&</sup>lt;sup>1</sup> Note re Tables 3-8. Due to the surge in case numbers in early 2022 and changes in testing policy, all outbreak cases may not be linked to their outbreak on CIDR. Due to these changes, an interim measure has been applied whereby the higher number between aggregate and outbreak linked confirmed case numbers is used in outbreak settings. #n/a is used where there were no outbreaks in a category or where there are no confirmed cases currently linked to any outbreak in that category (see technical note 6, Appendix 2)



#### Focus on COVID-19 Outbreaks in Acute Hospitals

**Table 4:** Number of COVID-19 outbreaks and laboratory confirmed cases in acute hospital settings in Ireland, Wave 5. *Data source: CIDR*

Outbreak location	Total number of outbreaks week 2	Range in number of confirmed cases# week 2	Total number of outbreaks since start wave 5	Total number of open outbreaks	Range in number of confirmed cases# in open outbreaks
Hospital	19	0 - 19	876	71	0 - 22



**Figure 4:** Epi-curve of confirmed COVID-19 cases linked to outbreaks in hospitals by staff/client status and date of notification, Wave 5. *Data source: CIDR* 



#### Focus on COVID-19 Outbreaks in Residential Institutions (please see footnote<sup>2</sup>)

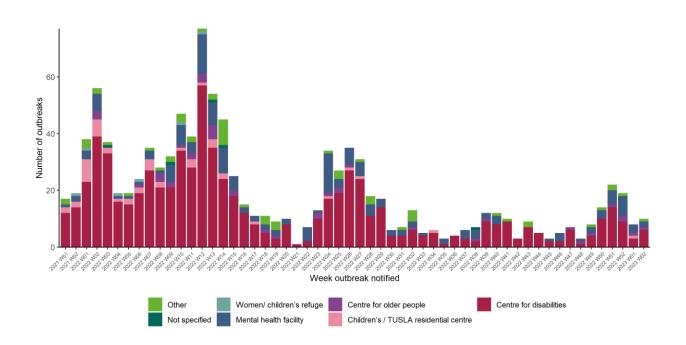
**Table 5:** Number of COVID-19 outbreaks and laboratory confirmed cases in residential institutions in Ireland, Wave 5. *Data source: CIDR*

Type of residential facility	Total number of outbreaks week 2	Range in number of confirmed cases# week 2	Total number of outbreaks since start wave 5	Total number of open outbreaks	Range in number of confirmed cases# in open outbreaks
Centre for disabilities	6	2 - 3	728	16	0 - 9
Mental health facility	2	0 - 6	170	11	0 - 43
Centre for older people	1	3	41	3	2 - 16
Other	1*	0	60	3	0 - 35
Children's / TUSLA residential centre	0	0	47	1	6
Not specified	0	0	5	0	0
Women/ children's refuge	0	0	6	0	0
Total	10	0 - 6	1,057	34	0 - 43

\*no cases associated as yet

<sup>&</sup>lt;sup>2</sup> This section focuses on the following residential settings: Centres for disabilities, Centres for older people, Children's/TUSLA residential centres and mental health facilities. Homeless services, addiction services, direct provision centres and prisons are reported in the Focus on Vulnerable Populations section.





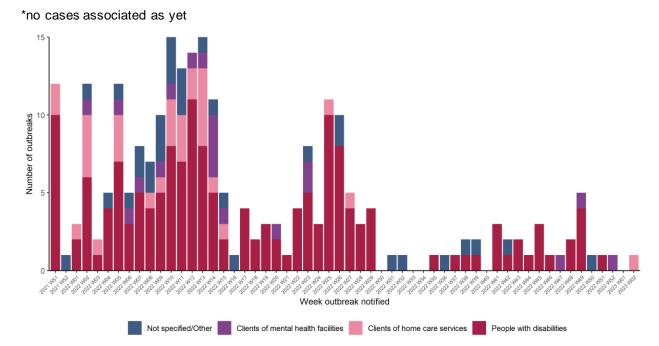
**Figure 5:** Number of COVID-19 outbreaks in residential institutions by type of residential institution in Ireland, Wave 5. *Data source: CIDR* 



#### Focus on COVID-19 Outbreaks associated with Other Healthcare Settings

**Table 6:** Number of COVID-19 outbreaks and laboratory confirmed cases associated with other healthcare settings in Ireland, Wave 5. *Data source: CIDR*

Outbreak location	Total number of outbreaks week 2	Range in number of confirmed cases# week 2	Total number of outbreaks since start wave 5	Total number of open outbreaks	Range in number of confirmed cases# in open outbreaks
People with disabilities	0	0	163	0	0
Not specified/Other	0	0	32	0	0
Clients of home care services	1	3	31	1	3
Clients of mental health facilities	0	0	19	1*	0
Total	1	3	245	2	0 - 3



**Figure 6:** Number of COVID-19 outbreaks in 'Other healthcare' settings by type of setting in Ireland, Wave 5. *Data source: CIDR* 

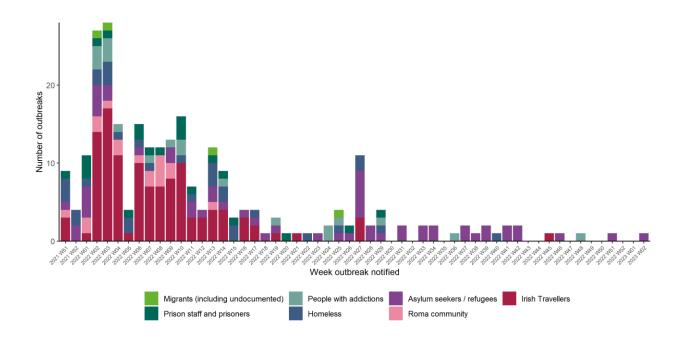


### Focus on COVID-19 Outbreaks associated Other Vulnerable Populations

**Table 7:** Number of COVID-19 outbreaks and laboratory confirmed cases in settings involving vulnerable populations, including: the Irish Traveller community; Roma community; asylum seekers/refugees; migrants (including undocumented); the homeless; people with addictions and; prison staff/prisoners in Ireland, Wave 5. *Data source: CIDR* 

Vulnerable populations	Total number of outbreaks week 2	Range in number of confirmed cases# week 2	Total number of outbreaks since start wave 5	Total number of open outbreaks	Range in number of confirmed cases# in open outbreaks
Asylum seekers <i>l</i> refugees	1	5	56	2	3 - 5
Homeless	0	0	32	0	0
Irish Travellers	0	0	114	0	0
Migrants (including undocumented)	0	0	4	0	0
People with addictions	0	0	19	0	0
Prison staff and prisoners	0	0	21	0	0
Roma community	0	0	18	0	0
Total	1	5	264	2	3 - 5





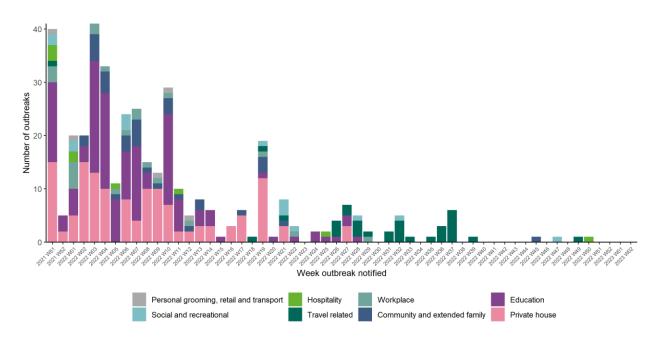
**Figure 7:** Number of COVID-19 outbreaks associated with other vulnerable populations in Ireland, Wave 5. *Data source: CIDR* 



#### Focus on COVID-19 Outbreaks associated with Other settings

**Table 8:** Number of COVID-19 outbreaks in other settings in Ireland, Wave 5. Data source:CIDR

Outbreak location category	Total number of outbreaks since start wave 5		
Community and extended family	35		
Education	139		
Hospitality	9		
Personal grooming, retail and transport	5		
Private house	135		
Social and recreational	15		
Travel related	32		
Workplace	22		
Total	392		



**Figure 8:** Number of COVID-19 outbreaks in other settings in Ireland, Wave 5. *Data source: CIDR* 





### **Appendix 1**

**Table A:** Number of COVID-19 outbreaks notified in Ireland by outbreak location and closure status from Week 10 2020 to Week 2, 2023, N=25,480. Data source: CIDR



Outbreak location	Closed	Open	Total
Comm. Hosp/Long-stay unit	297	14	311
Hospital	1,420	72	1,492
Nursinghome	1,945	75	2,020
Other healthcare service	570	2	572
<b>Residential institution</b>	2,074	36	2,110
Childcare facility	653	0	653
School	1,395	1	1,396
University/College	68	0	68
Workplace	1,267	0	1,267
Travelrelated	294	12	306
Guest house / Band B	14	0	14
Hotel	112	0	112
Publichouse	117	1	118
Restaurant / Cafe	223	0	223
Other recreation activity	30	0	30
Sporting activity/fitness	95	0	95
Social gathering	287	5	292
Religious/Other ceremony	140	4	144
Extended family	838	117	955
Community outbreak	526	3	529
Personal grooming service	48	0	48
Transport	66	1	67
Retail outlet	388	0	388
Private house	6,839	5,377	12,216
Other	44	1	45
Unknown	5	0	5
Not Specified	4	0	4
Total	19,759	5,721	25,480





#### **Appendix 2**

#### **Technical Notes**

- 1. Data are based on statutory notifications and were extracted from the National Computerised Infectious Disease Reporting (CIDR) system. Data are provisional and subject to ongoing review, validation and update. As a result, figures in this report may differ from previously published figures.
- For surveillance purposes, the following COVID-19 outbreak definition is used for notifying Confirmed<sup>3</sup> COVID-19 outbreaks/clusters:
- There is a cluster/outbreak, with two or more cases of laboratory confirmed COVID-19 infection regardless of symptom status. This includes cases with symptoms and cases who are asymptomatic.

OR

- There is a cluster/outbreak, with two or more cases of illness with symptoms consistent with COVID-19 infection (as per the COVID-19 case definition), and at least one person is a confirmed case of COVID-19.
- 3. This report includes confirmed and suspected COVID-19 outbreaks.
- 4. An "Open" or "Closed" outbreak is defined as an outbreak where the outbreak status is "Open" or "Closed" on CIDR. In order to declare an outbreak "Closed" the outbreak location should not have experienced any new cases of infection which meet the case definition for a period of 28 days (two incubation periods).
- 5. Outbreak type (family/general) indicates whether an outbreak is confined to a family (family outbreak) or affects members of more than one household (general outbreak).
- 6. The "range in number of cases" presented in Tables 3 to 8 is based on laboratory confirmed cases linked to an outbreak in CIDR. The priority is to notify outbreaks to CIDR in a timely fashion and, while every effort is made to link cases to outbreaks as quickly as possible, there can sometimes be a delay in linking cases to the outbreak. Ranges in number of cases that include "0" include outbreaks that currently have no linked cases. Data in CIDR are continuously reviewed and updated and this includes the identification and linking of outbreak-associated cases.

<sup>&</sup>lt;sup>3</sup> From September 21<sup>st</sup> 2020, suspected COVID outbreaks should be reported with the disease category 'Acute Respiratory Infection (ARI)'. If one or more cases linked to the outbreak are subsequently confirmed as COVID-19, the ARI outbreak should be reclassified to being a COVID-19 outbreak. Outbreaks of suspected COVID-19 which were notified before September 21<sup>st</sup> 2020, and met the previous COVID-19 outbreak definition should remain as COVID-19 outbreaks on CIDR. The COVID-19 case definition is detailed on the HPSC website