# Influenza Surveillance in Ireland - Weekly Report

Week 3 2017 (16<sup>th</sup> – 22<sup>nd</sup> January 2017)











## **Summary**

Overall, influenza activity in Ireland decreased during week 3 2017 (up to the week ending January 22, 2017). Influenza A(H3) is the predominant influenza virus circulating this season. Confirmed influenza hospitalisations and outbreaks remained elevated; however both are continuing to decrease. Those aged 65 years and older are most affected from severe influenza this season. Excess deaths from all causes were reported during weeks 52 2016 and 1 2017. It is still recommended that antivirals be considered for the treatment and prevention of influenza in high risk groups.

- <u>Influenza-like illness (ILI)</u>: The sentinel GP influenza-like illness (ILI) consultation rate was 33.4 per 100,000 population in week 3 2017, a decrease compared to the updated rate of 65.0 per 100,000 reported during week 2 2017.
  - o ILI rates have been above the Irish baseline ILI threshold (18.3/100,000) for seven consecutive weeks, between weeks 49 2016 and 3 2017. ILI rates are now below the medium intensity threshold level.
  - o ILI age specific rates were low and stable in the 0-4 year age group and have decreased significantly in all other age groups.
- <u>GP Out of Hours:</u> The proportion of influenza—related calls to GP Out-of-Hours services decreased significantly to 3.1% during week 3 2017, compared to 4.8% in week 2 2017.
- National Virus Reference Laboratory (NVRL):
  - o Influenza positivity decreased during week 3 2017, with 126 (21.1%) influenza positive specimens reported by the NVRL from sentinel GP and non-sentinel sources: 124 influenza A and 2 influenza B.
  - o Influenza A(H3) is the predominant circulating influenza virus this season to date.
  - Respiratory syncytial virus (RSV), human metapneumovirus (hMPV), adenovirus and parainfluenza virus positive detections continue to be reported. Coinfections of all seasonal respiratory viruses are also being reported.
- Respiratory admissions: Respiratory admissions data reported from a network of sentinel hospitals for week 3 2017 have decreased significantly, compared to peak levels in week 52 2016.
- <u>Hospitalisations</u>: 156 confirmed influenza hospitalised cases were notified to HPSC during week 3 2017, bringing the season total to 1009. The majority of hospitalised cases this season to date, were in those aged 65 years and older.
- <u>Critical care admissions:</u> 35 confirmed influenza cases have been admitted to critical care units and reported to HPSC this season to date. The majority of cases were in those aged 65 years and older.
- Mortality: 36 confirmed influenza cases died and were notified to HPSC this season to date. The median age of death reported was 80 years.
- Outbreaks: 11 acute respiratory infection and influenza outbreaks were reported to HPSC during week 3 2017, bringing the season total to 90.
- <u>International</u>: In the European region, influenza activity remained widespread, with influenza A(H3N2) predominating and those aged 65 years and older most severely affected. Excess all-cause mortality has been increasing among the elderly in Europe in recent weeks, most likely due to the circulation of influenza A(H3N2) and also associated with severe weather conditions in some countries.

## 1. GP sentinel surveillance system - Clinical Data

- During week 3 2017, 83 influenza-like illness (ILI) cases were reported from sentinel GPs, corresponding to an ILI consultation rate of 33.4 per 100,000 population, a significant decrease compared to the updated rate of 65.0 per 100,000 reported during week 2 2017. The ILI rates have been above the Irish baseline ILI threshold (18.3/100,000 population) for seven consecutive weeks (weeks 49 2016 3 2017). ILI rates were below the medium intensity threshold during week 3 2017.
- ILI age specific rates were low and stable in the 0-4 year age group and have decreased significantly in all other age groups during week 3 2017, compared to week 2 2017 (figure 2).
- HPSC in consultation with the European Centre for Disease Prevention and Control (ECDC) has revised
  the Irish baseline ILI threshold for the 2016/2017 influenza season to 18.3 per 100,000 population; this
  threshold indicates the likelihood that influenza is circulating in the community. The Moving Epidemic
  Method (MEM) has been adopted by ECDC to calculate thresholds for GP ILI consultations in a
  standardised approach across Europe.<sup>1</sup>
- The baseline ILI threshold (18.3/100,000 population), medium (58.7/100,000 population) and high (113.3/100,000 population) intensity ILI thresholds are shown in figure 1.

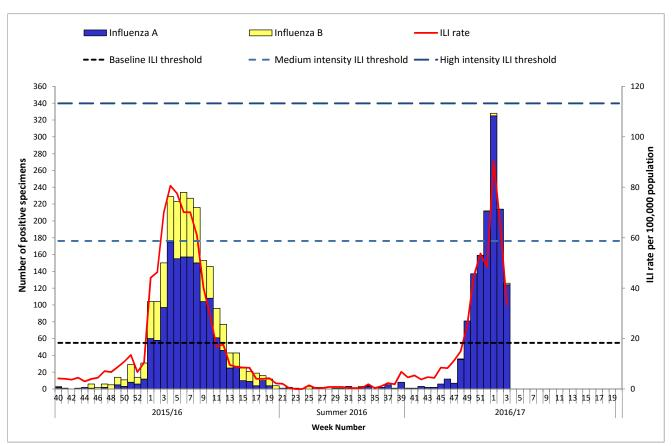


Figure 1: ILI sentinel GP consultation rates per 100,000 population, baseline ILI threshold, medium and high intensity ILI thresholds<sup>1</sup> and number of positive influenza A and B specimens tested by the NVRL, by influenza week and season. Source: ICGP and NVRL

\_

<sup>&</sup>lt;sup>1</sup> For further information on the Moving Epidemic Method (MEM) to calculate ILI thresholds: http://www.ncbi.nlm.nih.gov/pubmed/22897919

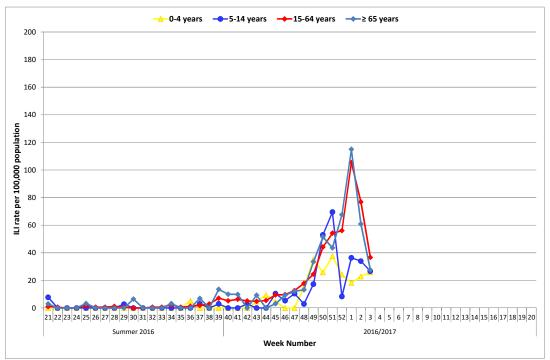


Figure 2: Age specific sentinel GP ILI consultation rate per 100,000 population by week during the summer of 2016 and the 2016/2017 influenza season to date. *Source: ICGP*.

## 2. Influenza and Other Respiratory Virus Detections - NVRL

The data reported in this section for the 2016/2017 influenza season refers to sentinel and non-sentinel respiratory specimens routinely tested for influenza, respiratory syncytial virus (RSV), adenovirus, parainfluenza viruses types 1, 2, 3 & 4 (PIV-1, -2, -3 & -4) and human metapneumovirus (hMPV) by the National Virus Reference Laboratory (NVRL) (figures 3, 4 & 5, tables 1 & 2).

- Influenza positivity decreased for the third consecutive week during week 3 2017, with 126 (21.1%) influenza positive specimens were reported from the NVRL from sentinel GP and non-sentinel sources. Influenza A(H3) is the predominant influenza virus circulating this season to date. Data from the NVRL for week 3 2017 and the 2016/17 season to date are detailed in tables 1 and 2.
- Week 3 2017:
  - o 32 of 51 (62.7%) sentinel specimens were influenza positive: 31 A(H3) and one influenza B.
  - o 94 of 547 (17.2%) non-sentinel specimens were influenza positive: 89 A(H3), 4 A (not subtyped) and one influenza B.
- Respiratory syncytial virus (RSV) positivity decreased further during week 3 2017, with 19 (3.5%) positive non-sentinel specimens reported by the NVRL. In total 1108 RSV positive non-sentinel specimens have been detected by the NVRL this season. RSV circulated earlier and at higher levels than are normally observed. Figure 5 shows the number and percentage of non-sentinel RSV positive specimens detected by the NVRL during the 2016/17 season, compared to the 2015/16 season. For the 2016/17 season to date, 39 RSV positive specimens have been detected from sentinel GP sources.
- Human metapneumovirus (hMPV), adenovirus and parainfluenza virus (PIV) positive specimens were
  reported by the NVRL during week 3 2017 (table 2). Coinfections of all seasonal respiratory viruses\* were
  reported over recent weeks.
- The overall proportion of non-sentinel specimens positive for respiratory viruses\* decreased to 23.6% during week 3 2017, compared to 33.4% during week 2 2017.\*Respiratory viruses routinely tested for by the NVRL are detailed above.

- Genetic characterisation of influenza viruses circulating this season in Ireland has been carried out by the NVRL, on 26 influenza A(H3N2) positive specimens to date.
  - 73% (n=19) of A(H3N2) viruses analysed clustered in subgroup 3C.2a, represented by A/Hong Kong/4801/2014, the A(H3N2) strain included in the 2016/17 vaccine. The vast majority of these, n=18/19 were further characterised into a new genetic subclade 3C.2a1, comparable to elsewhere in Europe. ECDC has reported that these viruses (subclade 3C.2a1) are antigenically similar to the 2016/17 A(H3N2) vaccine strain (clade 3C.2a).
  - o 27% (n=7) of A(H3N2) viruses analysed clustered in subgroup 3C.3a, represented by A/Switzerland/9715293/2013, the A(H3) strain included in the 2015/16 vaccine.
- Further genetic and antigenic testing is ongoing by the NVRL.

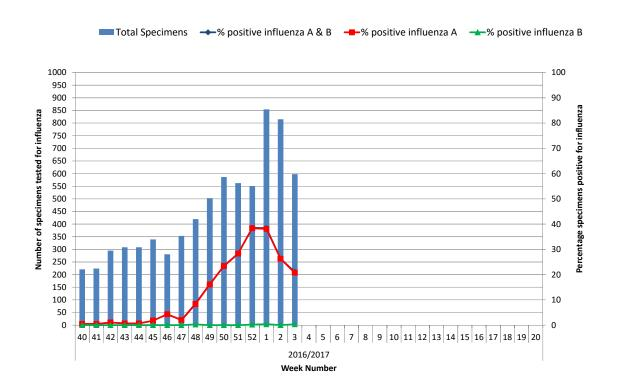


Figure 3: Number of specimens (from sentinel and non-sentinel sources combined) tested by the NVRL for influenza and percentage influenza positive by week for the 2016/2017 influenza season. *Source: NVRL* 

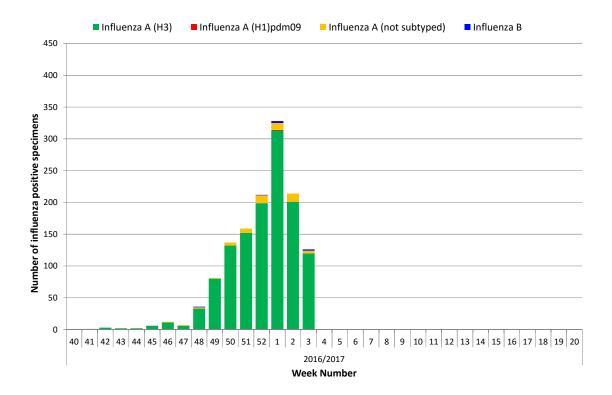


Figure 4: Number of positive influenza specimens (from sentinel and non-sentinel sources combined) by influenza type/subtype tested by the NVRL, by week for the 2016/2017 influenza season. *Source: NVRL*.

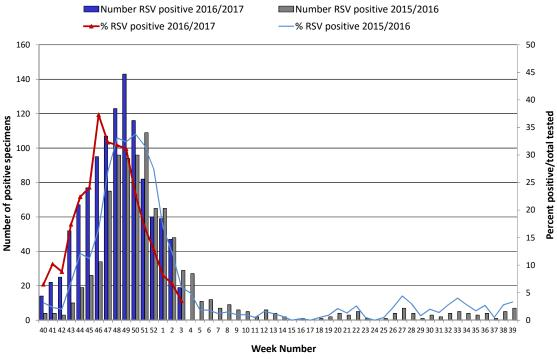


Figure 5: Number and percentage of non-sentinel RSV positive specimens detected by the NVRL during the 2016/2017 season, compared to the 2015/2016 season. *Source: NVRL.* 

Table 1: Number of sentinel and non-sentinel respiratory specimens tested by the NVRL and positive influenza results, for week 3 2017 and the 2016/2017 season to date. Source: NVRL

Week	Specimen type	Total tested	Number influenza positive	% Influenza		Influenza			
				positive	A (H1)pdm09	A (H3)	A (not subtyped)	Total influenza A	B B
	Sentinel	51	32	62.7	0	31	0	31	1
3 2017	Non-sentinel	547	94	17.2	0	89	4	93	1
	Total	598	126	21.1	0	120	4	124	2
	Sentinel	707	349	49.4	0	341	7	348	1
2016/2017	Non-sentinel	6509	978	15.0	1	920	51	972	6
	Total	7216	1327	18.4	1	1261	58	1320	7

Table 2: Number of sentinel and non-sentinel specimens tested by the NVRL for other respiratory viruses and positive results, for week 3 2017 and the 2016/2017 season to date. Source: NVRL

	Week	Specimen type	Total tested	RSV	% RSV	Adenovirus	% Adenovirus	PIV- 1	% PIV- 1	PIV- 2	% PIV- 2	PIV- 3	% PIV- 3	PIV- 4	% PIV- 4	hMPV	% hMPV
		Sentinel	51	0	0.0	2	3.9	0	0.0	0	0.0	0	0.0	0	0.0	2	3.9
	3 2017	Non-sentinel	547	19	3.5	5	0.9	0	0.0	1	0.2	0	0.0	1	0.2	9	1.6
		Total	598	19	3.2	7	1.2	0	0.0	1	0.2	0	0.0	1	0.2	11	1.8
		Sentinel	707	39	5.5	7	1.0	0	0.0	3	0.4	5	0.7	4	0.6	22	3.1
:	2016/2017	Non-sentinel	6509	1108	17.0	86	1.3	1	0.0	15	0.2	60	0.9	58	0.9	158	2.4
		Total	7216	1147	15.9	93	1.3	1	0.0	18	0.2	65	0.9	62	0.9	180	2.5

<sup>†</sup> Please note that non-sentinel specimens relate to specimens referred to the NVRL (other than sentinel specimens) and may include more than one specimen from each case.

## 3. Regional Influenza Activity by HSE-Area

The geographical spread of influenza activity is reviewed on a weekly basis using sentinel GP ILI consultation rates, laboratory data and outbreak data.

The geographical spread of influenza/ILI during week 3 2017 is shown in figure 6. Regional influenza activity was reported in HSE-East, -Southeast and -South, localised influenza activity was reported in HSE-Midlands, -Midwest, and -West and sporadic activity was reported in HSE-Northeast and -Northwest during week 3 2017 (figure 6).

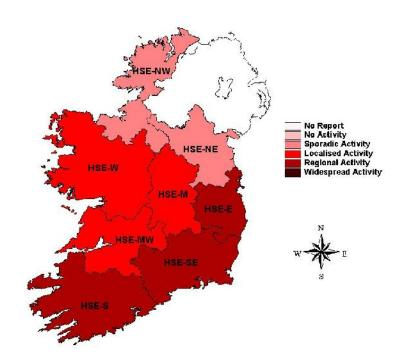


Figure 6: Map of provisional influenza activity by HSE-Area during week 3 2017

#### Sentinel hospitals

The Departments of Public Health have established at least one sentinel hospital in each HSE-Area, to report data on total, emergency and respiratory admissions on a weekly basis. For the 2016/2017 influenza season, eight sentinel hospitals are regularly reporting respiratory admissions data in a timely manner.

Respiratory admissions reported from a network of sentinel hospitals decreased significantly during week 3 2017 to 308, compared to 365 during week 2 2017 (figure 7). Respiratory admissions peaked during week 52 2016 at 571, the highest level ever reported.

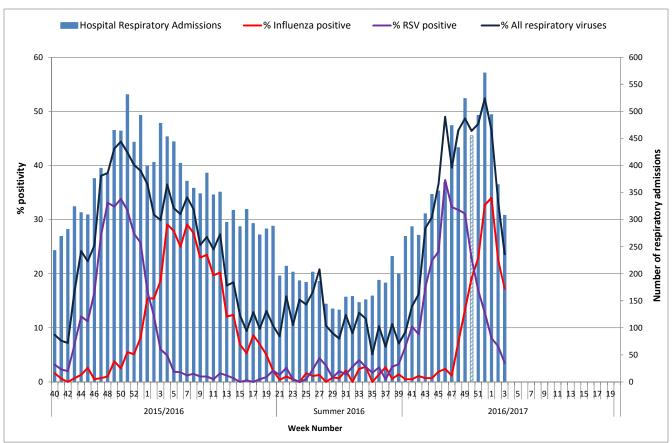


Figure 7: Number of respiratory admissions reported from sentinel hospitals and % positivity for influenza, RSV and all seasonal respiratory viruses tested\* by the NVRL by week and season. Source: Departments of Public Health - Sentinel Hospitals & NVRL. \*All seasonal respiratory viruses tested refer to non-sentinel respiratory specimens routinely tested by the NVRL including influenza, RSV, adenovirus, parainfluenza viruses and human metapneumovirus (hMPV). Data were incomplete during week 50 2016; this week is represented by the hatched bar.

#### 4. GP Out-Of-Hours services surveillance

The Department of Public Health in HSE-NE is collating national data on calls to nine of thirteen GP Out-of-Hours services in Ireland. Records with clinical symptoms reported as flu or influenza are extracted for analysis. This information may act as an early indicator of increased ILI activity. However, data are self-reported by callers and are not based on coded influenza diagnoses.

The proportion of influenza—related calls to GP Out-of-Hours services decreased during week 3 2017 to 3.1%, compared to 4.8% during week 2 2017. The proportion of influenza related calls reported peaked during week 1 2017 at 7.7%, which was the highest level reported since the 2010/2011 season (figure 8).

26/01/2017

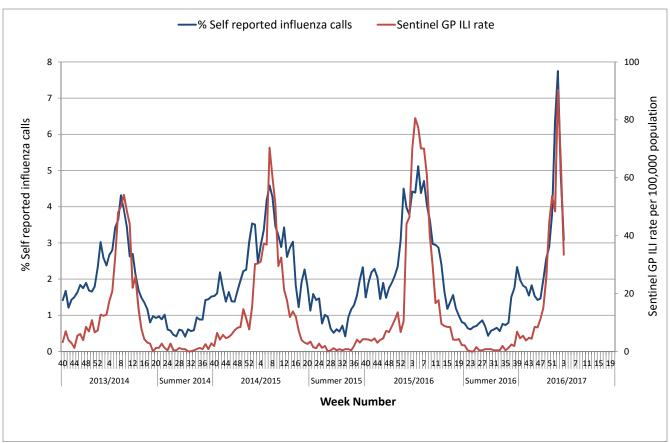


Figure 8: Self-reported influenza-related calls as a proportion of total calls to Out-of-Hours GP Co-ops and sentinel GP ILI consultation rate per 100,000 population by week and season. Source: GP Out-Of-Hours services in Ireland (collated by HSE-NE) & ICGP.

#### 5. Influenza & RSV notifications

Influenza and RSV cases notifications are reported on Ireland's Computerised Infectious Disease Reporting System (CIDR), including all positive influenza/RSV specimens reported from all laboratories testing for influenza/RSV and reporting to CIDR.

Influenza and RSV notifications are reported in the <u>Weekly Infectious Disease Report for Ireland</u>. Influenza notifications decreased significantly during week 3 2017, with 477 confirmed influenza cases notified, compared to 802 in week 2 2017. Of the confirmed influenza cases notified during week 3 2017, 294 were associated with influenza A(H3), one with influenza A(H1)pdm09, 181 with influenza A (not subtyped) and one with influenza B. RSV notifications decreased significantly in week 3 2017 to 98, compared to 217 during week 2 2017.

#### 6. Influenza Hospitalisations

One hundred and fifty six confirmed influenza hospitalised cases were notified to HPSC during week 3 2017: 62 associated with influenza A(H3), one with influenza A(H1)pdm09 and 93 associated with influenza A (not subtyped). To date this season (up to the week ending January 22, 2017), 1009 confirmed influenza hospitalised cases have been notified to HPSC: 392 associated with influenza A(H3), 2 with influenza A(H1)pdm09, 610 with influenza A (not subtyped), 5 with influenza B. The highest age specific rates in confirmed influenza hospitalised cases were in those aged 65 years and older and those aged less than one year of age (table 3). Seventy seven percent of hospitalised cases, this season to date, were reported by HSE-East, -Midwest, -Southeast and -South.

#### 7. Critical Care Surveillance

The Intensive Care Society of Ireland (ICSI) and the HSE Critical Care Programme are continuing with the enhanced surveillance system set up during the 2009 pandemic, on all critical care patients with confirmed influenza. HPSC processes and reports on this information on behalf of the regional Directors of Public Health/Medical Officers of Health.

Thirty-five confirmed influenza cases (13 associated with influenza A(H3), 21 with influenza A (not subtyped) and one with influenza B) were admitted to critical care units and reported to HPSC this season to date. The majority of cases were in those aged 65 years and older, with a median age of 70 years. Four paediatric cases have been reported this season to date (table 3).

Table 3: Age specific rates for confirmed influenza cases hospitalised and admitted to critical care during the 2016/2017 influenza season to date. Age specific rates are based on the 2011 CSO census.

		Hospitalised	Admitted to ICU					
Age (years)	Number	Age specific rate per 100,000 pop.	Number	Age specific rate per 100,000 pop.				
<1	47	64.9	1	1.4				
1-4	63	22.2	0	0.0				
5-14	45	7.2	3	0.5				
15-24	38	6.5	0	0.0				
25-34	74	9.8	1	0.1				
35-44	51	6.8	1	0.1				
45-54	67	11.6	0	0.0				
55-64	92	19.9	4	0.9				
≥65	531	99.2	25	4.7				
Unknown	1	-	0	-				
Total	1009	22.0	35	0.8				

## 8. Mortality Surveillance

Influenza-associated deaths include all deaths where influenza is reported as the primary/main cause of death by the physician or if influenza is listed anywhere on the death certificate as the cause of death. HPSC receives daily mortality data from the General Register Office (GRO) on all deaths from all causes registered in Ireland. These data have been used to monitor excess all-cause and influenza and pneumonia deaths as part of the influenza surveillance system and the European Mortality Monitoring Project. These data are provisional due to the time delay in deaths' registration in Ireland. http://www.euromomo.eu/

- To date this season, 36 confirmed influenza cases died and were notified to HPSC. The majority of deaths were in cases aged 65 years and older. The median age of cases who died during the 2016/2017 influenza season to date is 80 years. Twenty were associated with influenza A(H3), 15 with influenza A (not subtyped) and one with influenza B.
- Excess all-cause mortality was reported in Ireland during weeks 52 2016 and 1 2017, after correcting GRO data for reporting delays with the standardised EuroMOMO algorithm.
- During recent weeks excess all-cause mortality has been increasing among the elderly in Europe. This may
  be due to influenza and for some counties the extremely cold weather. However, the observed increase in
  excess mortality is prone to uncertainty due to delay adjustment and should be interpreted with caution.
  <a href="http://www.euromomo.eu/">http://www.euromomo.eu/</a>

Influenza Surveillance Report Page 10 of 12 26/01/2017

#### 9. Outbreak Surveillance

Eleven acute respiratory infection (ARI) and influenza outbreaks were reported to HPSC during week 3 2017, eight were reported as influenza outbreaks and three were reported as ARI outbreaks with no pathogens identified. To date this season (up to the week ending January 22, 2017), 90 ARI and influenza outbreaks were reported to HPSC, 47 of which were associated with influenza A, 24 associated with influenza (type & subtype not reported), three associated with RSV, two with human metapneumovirus (hMPV), one with parainfluenza virus and 13 ARI outbreaks with no pathogens identified. The majority of influenza outbreaks reported to date this season were in residential care facilities/community hospitals, mainly associated with influenza A(H3) and affecting those aged 65 years and older. Nine confirmed influenza outbreaks were reported in acute hospital settings this season to date (up to the week ending January 22, 2017), three in HSE-East, two each in HSE-Midwest and West and one each in HSE-Southeast and -South. To date this season, the majority of ARI and influenza outbreaks were reported from HSE-East and -South: 22 in the East, 3 in Midlands, 9 in Midwest, 6 in Northeast, 11 in Northwest, 7 in Southeast, 28 in South and 4 in the West. Family outbreaks are not included in this report. All outbreaks notified to HPSC are reported in the HPSC Outbreak Weekly Report.

## 10. International Summary

Influenza activity in the temperate zone of the northern hemisphere continued to increase, with many countries especially in East Asia and Europe having passed their seasonal threshold early in comparison with previous years. Worldwide, influenza A(H3N2) virus was predominant. The majority of influenza viruses characterised this season to date were reported as antigenically similar to the reference viruses contained in the 2016/2017 northern hemisphere influenza vaccines. All tested viruses collected recently for antiviral sensitivity were susceptible to the neuraminidase inhibitor antiviral medications.

In the European region, influenza activity remained widespread, with influenza A(H3) predominating and those aged 65 years and older most severely affected. Excess all-cause mortality has been increasing among the elderly in the European region in recent weeks, most likely due to the circulation of influenza A(H3N2) and also associated with severe weather conditions in some countries. To date this season, the majority of circulating influenza A(H3N2) viruses in Europe were reported as antigenically similar to the 2016/2017 A(H3N2) vaccine strain. While about two-thirds of the A(H3N2) viruses characterised belong to a new genetic subclade (3C.2a1), these viruses are reported as antigenically similar to the vaccine strain (clade 3C.2a).

See <u>ECDC</u> and <u>WHO</u> influenza surveillance reports for further information. The latest ECDC risk assessment (RA) on seasonal influenza in EU/EEA countries for the 2016/2017 season was published on the 25<sup>th</sup> January 2017 on the <u>ECDC website</u>.

• Further information is available on the following websites:

Northern Ireland <a href="http://www.fluawareni.info/">http://www.fluawareni.info/</a>
Europe – ECDC <a href="http://ecdc.europa.eu/">http://ecdc.europa.eu/</a>

Public Health England http://www.hpa.org.uk/Topics/InfectiousDiseases/InfectionsAZ/SeasonalInfluenza/

United States CDC <a href="http://www.cdc.gov/flu/weekly/fluactivitysurv.htm">http://www.cdc.gov/flu/weekly/fluactivitysurv.htm</a>
Public Health Agency of Canada <a href="http://www.phac-aspc.gc.ca/fluwatch/index-eng.php">http://www.phac-aspc.gc.ca/fluwatch/index-eng.php</a>

 Information on Middle Eastern Respiratory Syndrome Coronavirus (MERS), including the latest ECDC rapid risk assessment is available on the <u>ECDC website</u>. Further information and guidance documents are also available on the <u>HPSC</u> and <u>WHO</u> websites.

The latest ECDC and WHO risk assessments on influenza A(H5N8) have been published on the <u>ECDC</u>
 and <u>WHO websites</u>. Further information on the public health measures for protecting and managing

people exposed to highly pathogenic avian influenza A(H5N8) in Europe has been published on the Eurosurveillance website.

• Further information on avian influenza is available on the ECDC website.

## 11. WHO recommendations on the composition of influenza virus vaccines

On February 25, 2016, the WHO vaccine strain selection committee recommended that trivalent vaccines for use in the 2016/2017 influenza season (northern hemisphere winter) contain the following: an A/California/7/2009 (H1N1)pdm09-like virus; an A/Hong Kong/4801/2014 (H3N2)-like virus; a B/Brisbane/60/2008-like virus. <a href="http://www.who.int/influenza/vaccines/virus/recommendations/en/">http://www.who.int/influenza/vaccines/virus/recommendations/en/</a>

## Further information on influenza in Ireland is available at www.hpsc.ie

#### **Acknowledgements**

This report was prepared by Niamh Murphy, Margaret Fitzgerald, Kate O'Donnell and Joan O'Donnell, HPSC. HPSC wishes to thank the sentinel GPs, the ICGP, NVRL, Departments of Public Health, ICSI and HSE-NE for providing data for this report.