Influenza Surveillance in Ireland - Weekly Report

Influenza Week 8 2015 (16th – 22nd February 2015)











Summary

Influenza activity in Ireland remained elevated in community and hospital settings during the week ending 22nd February 2015 (week 8 2015).

- <u>Influenza-like illness (ILI):</u> The sentinel GP influenza-like illness (ILI) consultation rate was 59.5 per 100,000 population in week 8 2015, a decrease compared to the updated rate of 70.4 per 100,000 population during week 7 2015.
 - o ILI rates have remained above the Irish baseline threshold (21.0/100,000 population) for seven consecutive weeks.
 - o ILI rates were highest in 5-14 and 15-64 year olds during week 8 2015.
- <u>GP Out of Hours:</u> The proportion of influenza—related calls to GP Out-of-Hours services remained elevated during week 8 2015.
- National Virus Reference Laboratory (NVRL):
 - o Influenza positivity remained high during week 8 2015, with 179 (35.7%) influenza positive specimens reported from the NVRL: 136 A(H3), 13 A(H1)pdm09, 12 A (not subtyped) and 18 B.
 - o Influenza A(H3) is the predominant circulating influenza virus this season.
 - Respiratory syncytial virus (RSV) positivity has continued to decrease since the peak of activity during the last two weeks in December.
- <u>Respiratory admissions:</u> The latest complete data on respiratory admissions reported from a network of sentinel hospitals were elevated.
- <u>Hospitalisations</u>: 114 confirmed influenza hospitalised cases were notified to HPSC during the week ending 22nd February 2015, an increase compared to the previous week.
- <u>Critical care admissions:</u> To date this season, 27 confirmed influenza cases were admitted to critical care units and reported to HPSC: 11 associated with A(H3), two with A(H1)pdm09, 11 with A (not subtyped) and three with B.
- <u>Mortality:</u> Fifteen influenza-associated deaths have been reported to HPSC this season, with a median age of 81 years.
- <u>Outbreaks:</u> Twelve acute respiratory general outbreaks were reported to HPSC during the week ending 22nd February 2015: eight of these outbreaks were associated with influenza and four acute respiratory outbreaks had no pathogens identified. The majority of confirmed influenza outbreaks this season have been associated with influenza A(H3) in residential care facilities for the elderly.
- <u>International</u>: In Europe, influenza activity continued, in particular in western and central European countries. The overall proportion of influenza positive specimens and the total number of sentinel influenza virus detections decreased slightly which may be indicative of several countries having passed the peak of influenza activity.

1. GP sentinel surveillance system - Clinical Data

During week 8 2015 (the week ending 22nd February 2015), 155 influenza-like illness (ILI) cases were reported from sentinel GPs, corresponding to an ILI consultation rate of 59.5 per 100,000 population, a decrease compared to the updated rate of 70.4 per 100,000 population during week 7 2015. ILI rates have remained above the Irish baseline threshold (21/100,000 population) for seven consecutive weeks. ILI age specific rates were highest in 5-14 and 15-64 year olds during week 8 2015 (figures 1 & 2).

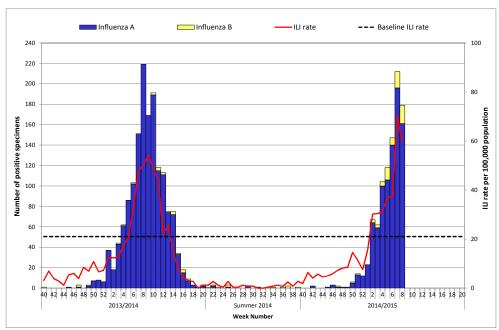


Figure 1. ILI sentinel GP consultation rates per 100,000 population, baseline ILI threshold rate, and number of positive influenza A and B specimens tested by the NVRL, by influenza week and season. Source: ICGP and NVRL

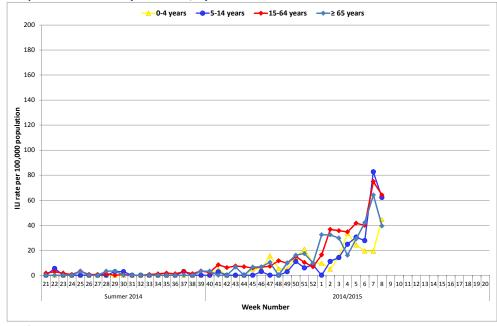


Figure 2: Age specific sentinel GP ILI consultation rate per 100,000 population by week during the summer of 2014 and the 2014/2015 influenza season to date. *Source: ICGP.*

Influenza Surveillance Report Page 2 of 12 26/02/2015

2. Influenza and Other Respiratory Virus Detections - NVRL

The data reported in this section refers to sentinel and non-sentinel respiratory specimens routinely tested for influenza, respiratory syncytial virus (RSV) and human metapneumovirus (hMPV) by the National Virus Reference Laboratory (NVRL). The NVRL also test respiratory specimens for adenovirus and parainfluenza viruses types 1, 2, 3 & 4 (PIV-1, -2,-3 & -4) upon clinical request (figures 3, 4 and 5 and tables 1 and 2).

- Influenza positivity remained high during week 8 2015, with 179 (35.7%) influenza positive specimens reported from the NVRL: 136 A(H3), 13 A(H1)pdm09, 12 A (not subtyped) and 18 B.
- To date this season, influenza A(H3) is the predominant circulating virus, with 81.1% (774/954) of confirmed influenza specimens reported by the NVRL positive for influenza A(H3). Influenza A(H3) viruses have accounted for 94.2% of all subtyped influenza A positive specimens this season.
- Week 8 2015:
 - o 34 of 49 (69.4%) sentinel specimens were influenza positive: 26 A(H3), 3 A (not subtyped) and 5 B
 - 145 of 452 (32.1%) non-sentinel specimens were influenza positive: 110 A(H3), 13 A(H1)pdm09,
 9 A (not subtyped) and 13 B.
- Eleven (11/501; 2.2%) respiratory syncytial virus (RSV) positive sentinel GP and non-sentinel specimens were reported during week 8 2015. RSV positivity has continued to decrease, following the peak of activity during the last two weeks in December. Figure 5 shows the number and percentage of non-sentinel RSV positive specimens detected by the NVRL during the 2014/2015 season, compared to the 2013/2014 season.
- Sporadic detections of human metapneumovirus (hMPV), adenovirus and parainfluenza virus types -1, -3 & -4 have been reported for the season to date.

Genetic characterisation of influenza viruses circulating this season has been carried out by the NVRL, on 13 positive samples to date. A total of 11 influenza A(H3) viruses have been genetically characterised. Eight of 11 (72.7%) viruses were A/Hong Kong/5738/2014-like (3C.2a), which is a genetic group of viruses that have shown antigenic drift from the vaccine strain. The remaining viruses belong to the genetic group 3C.3, which is reportedly antigenically similar to the 2014/2015 influenza A(H3) vaccine strain. Two influenza B viruses were characterised and are B/Yamagata-like viruses, which are included in the 2014/2015 influenza vaccine. Further testing is ongoing, and the NVRL and HPSC are carefully monitoring the situation. The latest ECDC risk assessment on seasonal influenza for the 2014/2015 season in Europe, published on the 28th January 2015 is available here.

Influenza Surveillance Report Page 3 of 12 26/02/2015

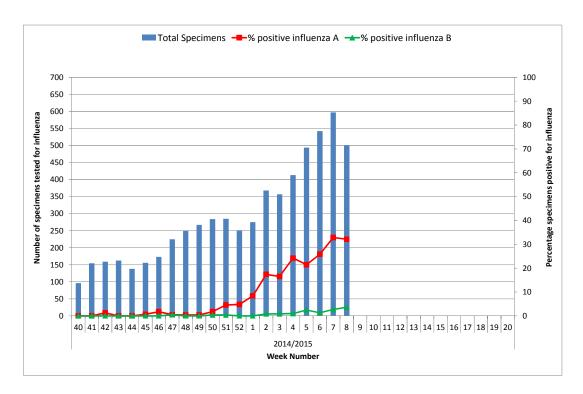


Figure 3: Number of sentinel and non-sentinel specimens tested by the NVRL for influenza and percentage influenza positive by week for the 2014/2015 influenza season. *Source: NVRL*

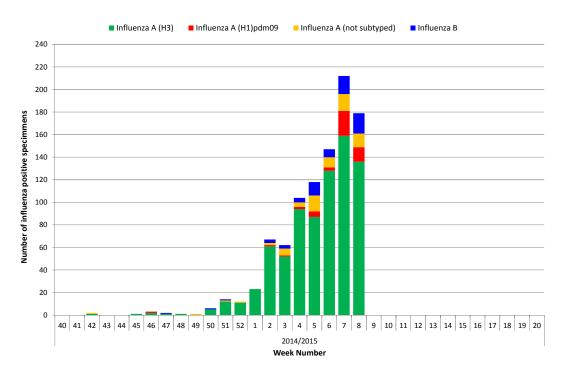


Figure 4: Number of positive influenza specimens by influenza type/subtype from sentinel and non-sentinel sources tested by the NVRL, by week for the 2014/2015 influenza season. *Source: NVRL.*

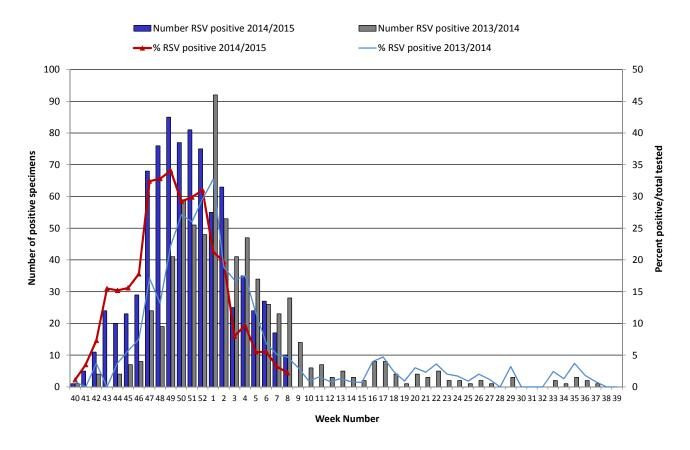


Figure 5: Number and percentage of non-sentinel RSV positive specimens detected by the NVRL during the 2014/2015 season, compared to the 2013/2014 season. *Source: NVRL*.

Table 1: Number of sentinel and non-sentinel respiratory specimens tested by the NVRL and positive influenza results, for week 8 2015 and the 2014/2015 season to date. Source: NVRL

Week	Specimen type	Total tested	Number influenza	% Influenza		Influenza			
			positive	positive	A (H1)pdm09	A (H3)	A (not subtyped)	Total influenza A	B B
	Sentinel	49	34	69.4	0	26	3	29	5
8 2015	Non-sentinel	452	145	32.1	13	110	9	132	13
	Total	501	179	35.7	13	136	12	161	18
2014/2015	Sentinel	531	232	43.7	0	177	25	202	30
	Non-sentinel	5616	722	12.9	48	597	41	686	36
	Total	6147	954	15.5	48	774	66	888	66

Table 2: Number of sentinel and non-sentinel specimens tested by the NVRL for other respiratory viruses and positive results, for week 8 2015 and the 2014/2015 season to date. Source: NVRL

Week	Specimen type	Total tested	RSV	% RSV	Adenovirus	% Adenovirus	PIV- 1	% PIV- 1	PIV- 2	% PIV- 2	PIV- 3	% PIV- 3	PIV- 4	% PIV- 4	hMPV	% hMPV
8 2015	Sentinel	49	1	2.0	0	0.0	0	0.0	0	0.0	0	0.0	0	0.0	0	0.0
	Non-sentinel	452	10	2.2	0	0.0	1	0.2	0	0.0	1	0.2	0	0.0	7	1.5
	Total	501	11	2.2	0	0.0	1	0.2	0	0.0	1	0.2	0	0.0	7	1.4
2014/2015	Sentinel	531	27	5.1	0	0.0	0	0.0	0	0.0	0	0.0	0	0.0	19	3.6
	Non-sentinel	5616	831	14.8	21	0.4	2	0.0	0	0.0	57	1.0	4	0.1	132	2.4
	Total	6147	858	14.0	21	0.3	2	0.0	0	0.0	57	0.9	4	0.1	151	2.5

^{*} Please note that non-sentinel specimens relate to specimens referred to the NVRL (other than sentinel specimens) and may include more than one specimen from each case.

3. Regional Influenza Activity by HSE-Area

Influenza activity is based on sentinel GP ILI consultation rates, laboratory data and outbreaks.

Widespread influenza activity was reported in HSE-E, -MW, -NE, -SE and -S, regional influenza activity was reported from HSE-NW and -W and localised influenza activity in HSE-M during week 8 2015 (figure 6).

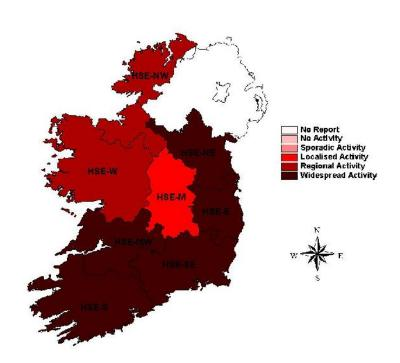


Figure 6: Map of provisional influenza activity by HSE-Area during influenza week 8 2015.

Sentinel hospitals

The Departments of Public Health have established at least one sentinel hospital in each HSE-Area, to report data on total, emergency and respiratory admissions on a weekly basis.

Respiratory admissions reported from sentinel hospitals remained elevated during week 6 2015 at 345. It should be noted that data for weeks 7 and 8 2015 were incomplete (figure 7).

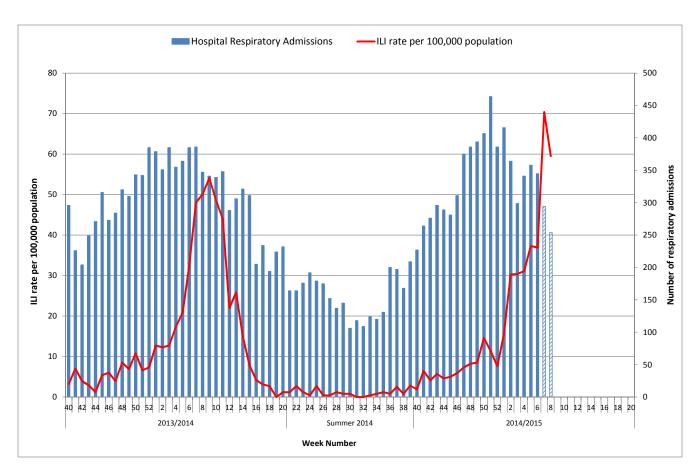


Figure 7: Number of respiratory admissions reported from sentinel hospitals and ILI sentinel GP consultation rate per 100,000 population by week and season. Source: Departments of Public Health - Sentinel Hospitals & ICGP. It should be noted that data for weeks 7 & 8 2015 were incomplete.

4. GP Out-Of-Hours services surveillance

The Department of Public Health in HSE-NE is collating national data on calls to nine of thirteen GP Out-of-Hours services in Ireland. Records with clinical symptoms reported as flu or influenza are extracted for analysis. This information may act as an early indicator of increased ILI activity. However, data are self-reported by callers and are not based on coded influenza diagnoses.

The proportion of influenza—related calls to GP Out-of-Hours services remained stable during week 8 2015, at 4.4%, compared to 4.6% during week 7 2015 (figure 8).

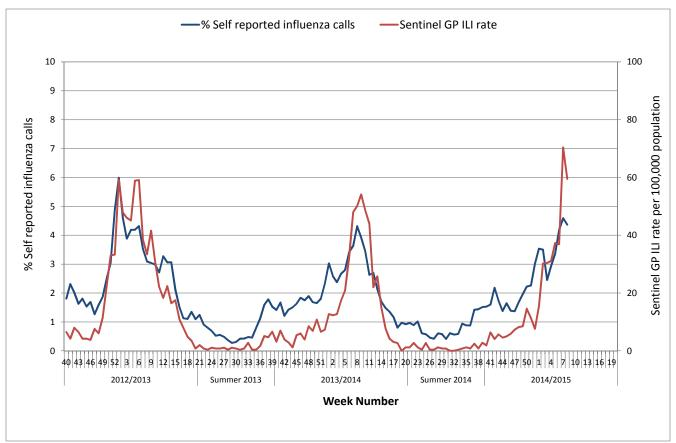


Figure 8: Self-reported influenza-related calls as a proportion of total calls to Out-of-Hours GP Co-ops and sentinel GP ILI consultation rate per 100,000 population by week and season. Source: GP Out-Of-Hours services in Ireland (collated by HSE-NE) & ICGP.

5. Influenza & RSV notifications

Influenza and RSV cases notifications are reported on Ireland's Computerised Infectious Disease Reporting System (CIDR), including all positive influenza/RSV specimens reported from all laboratories testing for influenza/RSV and reporting to CIDR.

Influenza and RSV notifications are reported in the Weekly Infectious Disease Report for Ireland.

6. Influenza Hospitalisations

- 114 confirmed influenza cases were notified to HPSC and reported as hospitalised during the week ending 22nd February 2015: 44 associated with A(H3), nine with A(H1)pdm09, 56 with A (not subtyped) and five with influenza B.
- For the 2014/2015 season to date (up to week ending 22nd February 2015), 326 confirmed influenza cases were reported as hospitalised to HPSC, 183 associated with A(H3), 19 with A(H1)pdm09, 113 with A (not subtyped) and 11 with influenza B. The median age of hospitalised confirmed influenza cases to date this season, is 61 years. The highest age specific rates were in those aged less than one year and those aged 65 years or older (table 3).

7. Critical Care Surveillance

The Intensive Care Society of Ireland (ICSI) are continuing with the enhanced surveillance system set up during the 2009 pandemic, on all critical care patients with confirmed influenza. HPSC process and report on this information on behalf of the regional Directors of Public Health/Medical Officers of Health.

To date this season, 27 confirmed influenza cases were admitted to critical care units and reported to HPSC, 11 were associated with A(H3), two with A(H1)pdm09, 11 with A (not subtyped) and three with influenza B. The median age of confirmed influenza cases admitted to critical care units for the 2014/2015 influenza season to date, is 66 years. The highest age specific rates were in those aged 65 years or older (table 3).

Table 3: Age specific rates for confirmed influenza cases hospitalised and admitted to critical care during the 2014/2015 influenza season to date. Age specific rates are based on the 2011 CSO census.

		Hospitalised	Admitted to ICU					
Age (years)	Number	Age specific rate per 100,000 pop.	Number	Age specific rate per 100,000 pop.				
<1	25	34.5	0	0.0				
1-4	29	10.2	0	0.0				
5-14	25	4.0	0	0.0				
15-24	18	3.1	1	0.2				
25-34	21	2.8	0	0.0				
35-44	15	2.0	3	0.4				
45-54	16	2.8	6	1.0				
55-64	28	6.0	3	0.6				
≥65	149	27.8	14	2.6				
Total	326	7.1	27	0.6				

8. Mortality Surveillance

Influenza-associated deaths include all deaths where influenza is reported as the primary/main cause of death by the physician or if influenza is listed anywhere on the death certificate as the cause of death. HPSC receives daily mortality data from the General Register Office (GRO) on all deaths from all causes registered in Ireland. These data have been used to monitor excess all-cause and influenza and pneumonia deaths as part of the influenza surveillance system and the European Mortality Monitoring Project. These data are provisional due to the time delay in deaths' registration in Ireland. http://www.euromomo.eu/

- Fifteen influenza-associated deaths were reported to HPSC this season to date, nine associated with influenza A(H3), one associated with influenza A(H1)pdm09, three with influenza A (not subtyped) and one influenza B. One death was in a clinical ILI case. The median age of influenza associated deaths for the 2014/2015 season to date, is 81 years. Three cases were in the 45-64 year age group and 12 cases were in those aged 65 years or older.
- During week 8 2015, no excess all-cause mortality was reported in Ireland after correcting GRO data for reporting delays with the standardised EuroMOMO algorithm. However, during week 2 2014, excess allcause mortality was reported in those aged 65 years or older.
- Excess all-cause mortality has been observed among those aged 65 years or older since the beginning of the year in Portugal, England, Scotland, Wales, France, Belgium, Greece, the Netherlands, Spain and Switzerland. Excess all-cause mortality cannot with certainty be attributed to specific causes, but may be associated with circulating influenza, extreme cold or increases in acute respiratory illness. The current excess mortality coincides with circulating influenza A(H3), and medium to high influenza intensity in most countries and additionally with cold snaps in Portugal and Spain in the first weeks of the year.

 http://www.euromomo.eu/.

Influenza Surveillance Report Page 10 of 12 26/02/2015

9. Outbreak Surveillance

- Twelve acute respiratory general outbreaks were reported to HPSC during the week ending 22nd
 February 2015: eight of these outbreaks were associated with influenza (five with A(H3), one with
 A(H1)pdm09 and two with influenza A-not subtyped) and four acute respiratory outbreaks had no
 pathogens identified. Ten outbreaks were in community hospitals/residential care facilities and two
 were in hospitals.
- For the 2014/2015 influenza season to date (up to the week ending 22nd February 2015), 62 acute respiratory outbreaks were reported to HPSC. Forty-two of these outbreaks were associated with influenza A: 34 associated with A(H3), two with both A(H3) and A(H1)pdm09, three with A(H1)pdm09 and three with A (not subtyped). Three outbreaks were associated with RSV, three with hMPV and 14 acute respiratory outbreaks had no pathogens identified. The majority of these outbreaks occurred in residential care facilities/community hospital settings, mainly affecting the elderly. Seven outbreaks occurred in acute hospitals, one in a hospital step down facility and one in a school. The number of confirmed influenza outbreaks reported to HPSC is shown in figure 9.

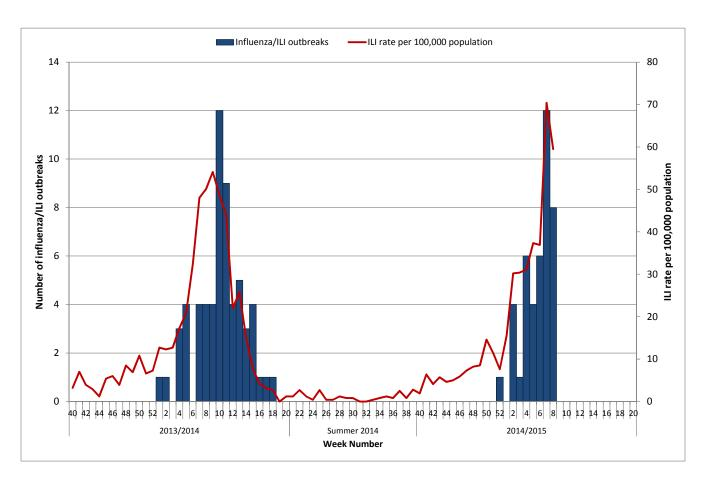


Figure 10: Number of influenza/ILI outbreaks and national sentinel GP ILI consultation rate per 100,000 population by week and influenza season. It should be noted that the week numbers run Monday to Sunday, as per the international influenza surveillance calendar. Source: Computerised Infectious Disease Reporting System (CIDR) & ICGP.

Influenza Surveillance Report Page 11 of 12 26/02/2015

10. International Summary

- Globally, influenza activity remained high in the northern hemisphere, with influenza A(H3N2) viruses predominating. Some countries reported an increase in influenza A(H1N1)pdm09 activity.
- In Europe, influenza activity continued, in particular in western and central European countries. The overall proportion of influenza positive specimens and the total number of sentinel influenza virus detections decreased slightly which may be indicative of several countries having passed the peak of influenza activity. Influenza A(H1N1)pdm09, A(H3N2) and influenza B viruses continued to circulate in Europe, with A(H3N2) predominating.
- In North America, influenza activity appears to have peaked for the 2014/2015 season; influenza A(H3N2) viruses have predominated this season.
- Globally, antigenic characterisation of most influenza A(H3N2) viruses tested this season indicated differences from the A(H3N2) virus used in the influenza vaccines for the northern hemisphere 2014/2015 season. Although this may compromise the effectiveness of the A(H3N2) component of the vaccine, it is still important that people are vaccinated, particularly those at risk of developing severe influenza symptoms. Vaccination of the elderly and other risk groups is still recommended, as the A(H3N2) component is expected to reduce the likelihood of severe outcomes due to cross-protection, and both the A(H1N1)pdm09 and influenza B components are effective. Vaccination remains the most effective means of preventing infection by seasonal influenza viruses. Based on tests to date, the influenza A(H3N2) viruses are expected to be sensitive to antiviral drugs, oseltamivir and zanimivir.
- The majority of influenza A(H1)pdm09 and influenza B viruses characterised this season are similar to those included in the 2014/2015 northern hemisphere trivalent vaccine.
- The ECDC risk assessment on seasonal influenza for the 2014/2015 season in Europe is available here.
- See <u>ECDC</u> and <u>WHO</u> influenza surveillance reports for further information.
 - Further information is available on the following websites:

Northern Ireland http://www.fluawareni.info/
Europe – ECDC http://ecdc.europa.eu/

Public Health England http://www.hpa.org.uk/Topics/InfectiousDiseases/InfectionsAZ/SeasonalInfluenza/

United States CDC http://www.cdc.gov/flu/weekly/fluactivitysurv.htm
Public Health Agency of Canada http://www.phac-aspc.gc.ca/fluwatch/index-eng.php

- For the latest ECDC rapid risk assessment on human infection with low pathogenic avian influenza A(H7N7) see here.
- The latest ECDC risk assessment on human infection with influenza A(H7N9) in China and Canada is available here.
- For information on human infection with avian influenza A(H5N1) in Egypt, please see here.
- Information on Middle Eastern Respiratory Syndrome Coronavirus (MERS-CoV), including the latest ECDC rapid risk assessment is available on the <u>ECDC website</u>. Further information and guidance documents are also available on the <u>HPSC</u> and <u>WHO</u> websites.

11. WHO recommendations on the composition of influenza virus vaccines

The WHO vaccine strain selection committee recommended that vaccines for use in the 2014/2015 influenza season (northern hemisphere winter) contain the following: an A/California/7/2009 (H1N1)pdm09-like virus; an A/Texas/50/2012 (H3N2)-like virus; a B/Massachusetts/2/2012-like virus.

Further information on influenza in Ireland is available at www.hpsc.ie

Acknowledgements

This report was prepared by Lisa Domegan and Joan O'Donnell, HPSC. HPSC wishes to thank the sentinel GPs, the ICGP, NVRL, Departments of Public Health, ICSI and HSE-NE for providing data for this report.